YOUR CHOICE IN RAILING SYSTEMS 🛛 🖪 🗹 You Tube



NATIONAL TEST REPORT (BS 6180 : 2011)

EASY GLASS[®] PRO TOPMOUNT MOD.6906

FIXED "SAFETY WEDGES SYSTEM", H= 1100MM

ADJUSTABLE "SAFETY WEDGES SYSTEM", H= 1100MM





TEST REPORT

Lucideon Reference:	143646 (QT-31643/1/SL)/Ref. 8
Project Title:	Testing of Q-railing Europe Glass Balustrade System to BS 6180:2011 - Easy Glass Pro Top Mount Fixed
Client:	Q-railing Europe GmbH & Co.KG Marie-Curie-Strasse 8-14 Emmerich am Rhein D-46446 Germany
For the Attention of:	Mr Samuel Hanna
Author(s):	Miss Lisa Cobden
Report Date:	29 August, 2014
Purchase Order No.:	N/A
Work Location:	Lucideon UK

Mr Dave Dix Consultancy Team Reviewer

bu Coll-

Miss Lisa Cobden Consultancy Team Project Manager

Page 1 of 8 Pages

This report is issued in accordance with the Conditions of Business of Lucideon Limited and relates only to the sample(s) tester. No responsibility is taken for the accuracy of the sampling unless this is done under our own supervision. This report shall not be reproduced in part without the written approval of Lucideon Limited, nor used in any way as to lead to misrepresentation of the results or their implications.

Lucideon Ltd
 Queens Road, Penkhull
 Stoke-on-Trent
 Staffordshire ST4 7LQ, UK

Lucideon is the trading name of Lucideon Limited. Registered in England No. 1960455. Registered Office as above.

T +44 (0)1782 764428 enquiries@lucideon.com www.lucideon.com Reg. England 1960455

Test Report: 143646/Ref. 8

CONTENTS

Pa	age
1 INTRODUCTION 3	
2 TEST SAMPLES 3	
3 TEST PROGRAMME 3	
4 TEST METHOD 3	
5 RESULTS 4	
TABLES 5-6	6
PLATE 7	
CHART 8	
APPENDIX: Figures	

LSC/LMP/N14TRE53 29.08.14

1 INTRODUCTION

Lucideon were commissioned by the client, Q-railing Europe GmbH and Co KG, to carry out load testing in accordance with BS 6180:2011 Barriers in and about buildings, to allow their balustrade system to be classified for use in accordance with the Code of Practice included within the standard.

The testing was carried out at Q-railing Europe GmbH and Co KG's facilities at 8-14 Marie-Curie Straße 46446 Emmerich am Rhein Germany.

This report summarises the test results obtained during the test programme and does not provide interpretation of those results.

2 TEST SAMPLES

The aluminium channel tested was designated as Easy Glass Pro Top Mount Fixed. The system is shown in Figure 1.

The channel was installed by Q-railing personnel.

3 TEST PROGRAMME

A horizontal line load was applied to the aluminium channel with the following glass types installed:

- Laminated VSG Glass 16.76 mm size (w x h):1000 mm x 1100 mm.
- Laminated VSG Glass 21.52 mm size (w x h):1000 mm x 1100 mm.
- Laminated Sentry Glass 20.04 mm size (w x h): 1000 mm x 1100 mm.
- Monolithic ESG Glass 19 mm size (w x h): 1000 mm x 1100 mm.
- Monolithic ESG Glass 15 mm size (w x h): 1000 mm x 1100 mm.

4 TEST METHOD

The channel was bolted to the top of a concrete block, which was fixed to the floor of the test facility. The 1.0 m length of channel was bolted to the block at 200 mm centres by the client using the appropriate fixings.

The appropriate thickness glass panel was fitted into the channel using the 'Safety Wedge' fixing clips at four clips per metre such that the plastic clip was to the inside face of the glass (see Figures 2 and 3).

A horizontal imposed line load was applied to the glass at a height of 1.1 m above the datum level of the floor and the deflection measured at the top central point of the panel 1.1 m above the datum level of the floor. The load was applied via a hydraulic ram and the deflection measured using a linear voltage displacement transducer (see Plate 1).

5 RESULTS

The test was carried out in accordance with the guidance given in BS 6180 Barriers in and about buildings – Code of Practice. The standard states that the maximum allowable deflection for a free standing glass protective barrier panel is 25 mm.

Table 2 of BS 6180 Barriers in and about buildings – Code of Practice categorises parapets, barriers and balustrades for areas of use depending on the loads they have achieved under testing.

The loads achieved by the Q-railing Europe GmbH and Co KG glazing system tested under horizontal imposed line load to the maximum deflection of 25 mm are given in Table 1.

All figures quoted in Table 1 contain no safety factors and are direct loads as achieved by the system under test conditions.

Table 2 summarises the suitability of the tested systems in accordance with Table 2 of BS 6180:2011.

NOTE: The results given in this report apply only to the samples that have been tested.

END OF REPORT



Table 1:	Summary of Performance of Q-railing Europe GmbH and Co KG Balustrade System Tested
	under Horizontal Imposed Line Load

Base Rail	Glass	Imposed Line Load at 25 mm Deflection (kN/m)	Working Line Load for System (kN/m)	Deflection at Working Line Load for System (mm)	
	Laminated VSG Glass 16.76 mm	0.71	0.36	11.59	
	Laminated VSG Glass 21.52 mm	1.00	0.74	18.08	
System	Laminated Sentry Glass 20.04 mm	2.08	1.50	15.45	
	Monolithic ESG 19 mm	1.60	1.50	20.98	
	Monolithic ESG 15 mm	1.44	0.74	12.65	

Table 2:	Summary of Suitability of Q-railing Europe Systems in Accordance with Table 2 of
	BS 6180:2011

Type of		Horizontal	Easy Glass Pro Top Mount Fixed				
Occupancy for Part of the Building	Examples of Specific Use	Uniformly Distributed Line Load (kN/m)	16.76 mm	21.52 mm	20.04 mm	19 mm	15 mm
Domestic and	(i) all areas within or serving exclusively one single family dwelling including stairs, landings, etc but excluding external balconies and edges of roofs	0.36	✓	1	✓	~	~
residential activities	(ii) other residential, i.e. houses of multiple occupancy and balconies, including Juliette balconies and edges of roofs in single family dwellings	0.74	х	1	V	~	~
Offices and	(iii) light access stairs and gangways not more than 600 mm wide	0.22	~	~	~	~	~
work areas not included elsewhere, including storage areas	(iv) light pedestrian traffic routes in industrial and storage buildings except designated escape routes	0.36	~	~	~	~	~
	(v) areas not susceptible to overcrowding in office and institutional buildings, also industrial and storage buildings except as given above	0.74	х	1	~	~	~
Areas where people might congregate	(vi) areas having fixed seating within 530 mm of the barrier, balustrade or parapet	1.50	х	x	~	~	х
Areas with tables or fixed seating	(vii) restaurants and bars	1.50	х	х	~	~	х

Test Report: 143646/Ref. 8

Type of		Horizontal	Easy Glass Pro Top Mount Fixed				
Occupancy for Part of the Building	Examples of Specific Use	Uniformly Distributed Line Load (kN/m)	16.76 mm	21.52 mm	20.04 mm	19 mm	15 mm
Areas without	(viii) stairs, landings corridors ramps	0.74	x	~	~	~	~
obstacles for moving people and not susceptible to overcrowding	(ix) external balconies including Juliette balconies and edges of roofs; footways and pavements within building cartilage adjacent to basement/sunken areas	0.74	x	~	~	~	✓
Areas susceptible to overcrowding	(x) footways or pavements less than 3 m wide adjacent to sunken areas	1.50	х	х	~	~	х
	(xi) theatres, cinemas, discotheques, bars, auditoria, shopping malls, assembly areas, studios; footways or pavements greater than 3 m wide adjacent to sunken areas	3.00	х	Х	х	х	x
	(xii) grandstands and stadia	(Note 1)	-	-	-	-	-
Retail areas	(xiii) all retail areas including public areas of banks/building societies or betting shops	1.50	Х	х	х	х	х
Vehicular	(xiv) pedestrian areas in car parks, including stairs, landings, ramps, edges of internal floors, footways, edges of roofs	1.50 (Note 2)	Х	Х	~	~	х
	(xv) horizontal loads imposed by vehicles	(Note 2)	-	-	-	-	-

Note 1 – See requirements of the appropriate certifying authority Note 2 – Clause 8.1.1 of BS 6180:2011 states that "glass should not be used for vehicle protection barriers"

Test Report: 143646/Ref. 8



Plate 1: Generic Test Arrangement

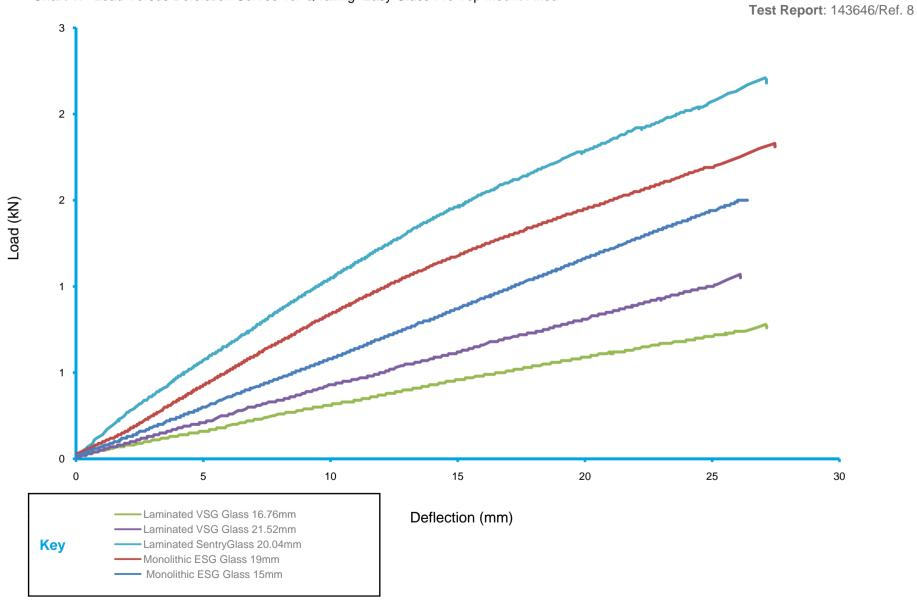
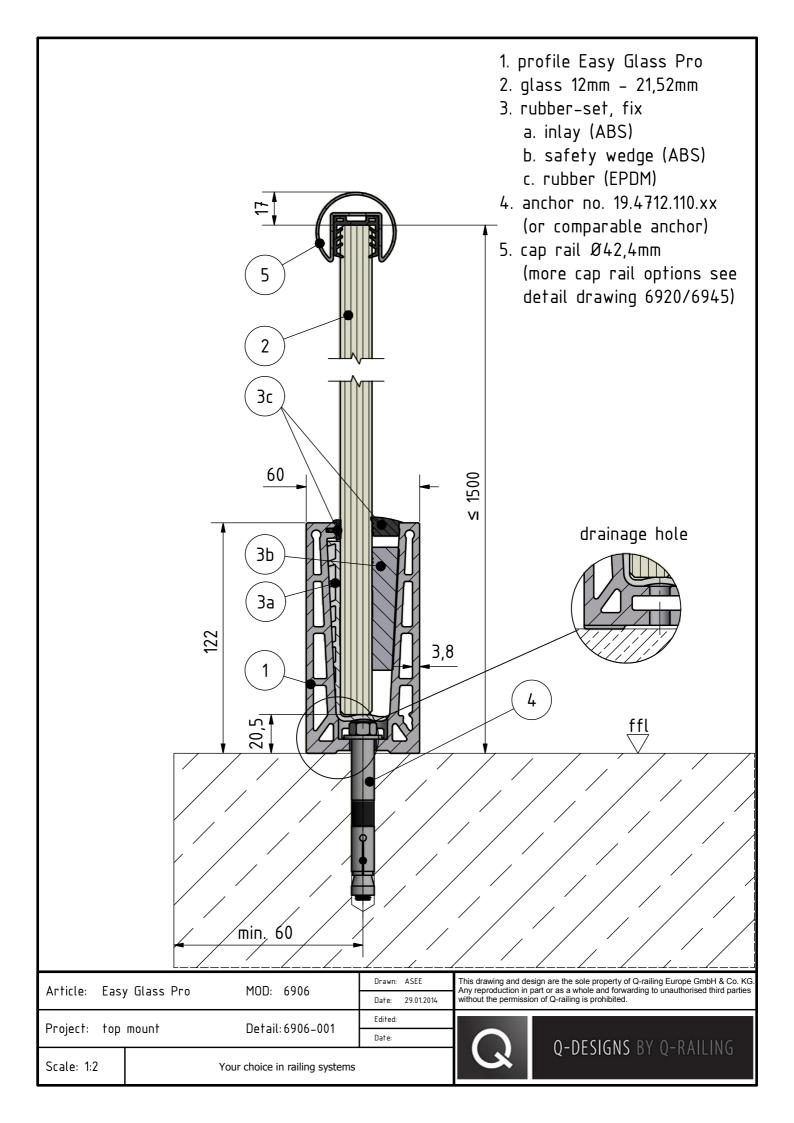
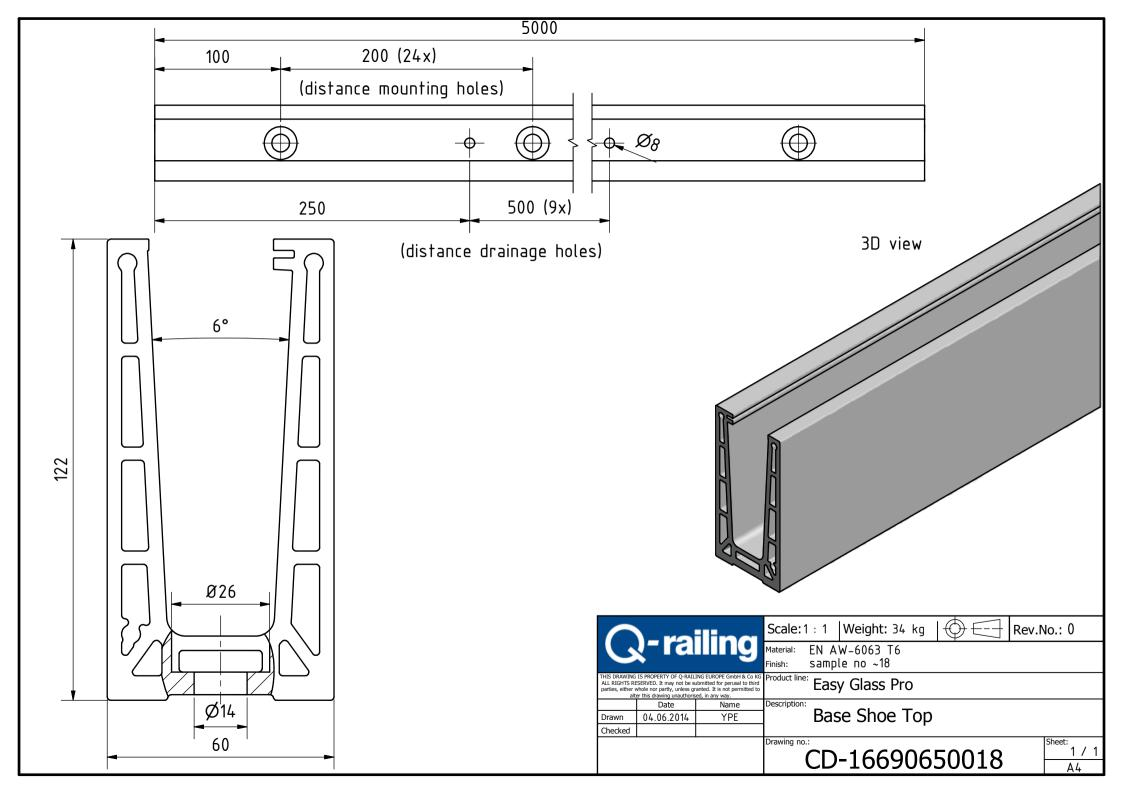
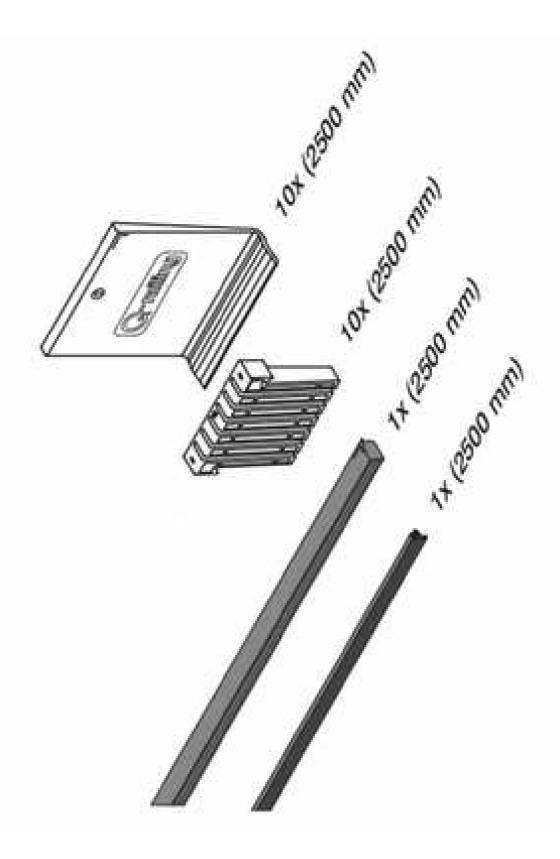


Chart 1: Load Versus Defelction Curves for Q-railing Easy Glass Pro Top Mount Fixed









TEST REPORT

Lucideon Reference:	143646 (QT-31643/1/SL)/Ref. 7
Project Title:	Testing of Q-railing Europe Glass Balustrade System to BS 6180:2011 - Easy Glass Pro Top Mount Adjustable
Client:	Q-railing Europe GmbH & Co.KG Marie-Curie-Strasse 8-14 Emmerich am Rhein D-46446 Germany
For the Attention of:	Mr Samuel Hanna
Author(s):	Miss Lisa Cobden
Report Date:	29 August, 2014
Purchase Order No.:	N/A
Work Location:	Lucideon UK

Mr Dave Dix Consultancy Team Reviewer

bu Coll-

Miss Lisa Cobden Consultancy Team Project Manager

Page 1 of 8 Pages

This report is issued in accordance with the Conditions of Business of Lucideon Limited and relates only to the sample(s) tester. No responsibility is taken for the accuracy of the sampling unless this is done under our own supervision. This report shall not be reproduced in part without the written approval of Lucideon Limited, nor used in any way as to lead to misrepresentation of the results or their implications.

Lucideon Ltd
 Queens Road, Penkhull
 Stoke-on-Trent
 Staffordshire ST4 7LQ, UK

T +44 (0)1782 764428 enquiries@lucideon.com www.lucideon.com Reg. England 1960455

Lucideon is the trading name of Lucideon Limited. Registered in England No. 1960455. Registered Office as above.

Test Report: 143646/Ref. 7

CONTENTS

	Pag	e
1 INTRODUCTION	3	
2 TEST SAMPLES	3	
3 TEST PROGRAMN	3	
4 TEST METHOD	3	
5 RESULTS	4	
TABLES	5-6	
PLATE	7	
CHART	8	
APPENDIX: Figures		

LSC/LMP/N14TRE52 29.08.14

1 INTRODUCTION

Lucideon were commissioned by the client, Q-railing Europe GmbH and Co KG, to carry out load testing in accordance with BS 6180:2011 Barriers in and about buildings, to allow their balustrade system to be classified for use in accordance with the Code of Practice included within the standard.

The testing was carried out at Q-railing Europe GmbH and Co KG's facilities at 8-14 Marie-Curie Straße 46446 Emmerich am Rhein Germany.

This report summarises the test results obtained during the test programme and does not provide interpretation of those results.

2 TEST SAMPLES

The aluminium channel tested was designated as Easy Glass Pro Top Mount Adjustable. The system is shown in Figure 1.

The channel was installed by Q-railing personnel.

3 TEST PROGRAMME

A horizontal line load was applied to the aluminium channel with the following glass types installed:

- Laminated VSG Glass 21.52 mm size (w x h):1000 mm x 1100 mm.
- Monolithic ESG Glass 19 mm size (w x h): 1000 mm x 1100 mm.
- Monolithic ESG Glass 15 mm size (w x h): 1000 mm x 1100 mm.

4 TEST METHOD

The channel was bolted to the top of a concrete block, which was fixed to the floor of the test facility. The 1.0 m length of channel was bolted to the block at 200 mm centres by the client using the appropriate fixings (see Figure 2)

The appropriate thickness glass panel was fitted into the channel using the 'Adjustable Wedges' at four wedges per metre top and bottom (see Figures 1 and 3).

A horizontal imposed line load was applied to the glass at a height of 1.1 m above the datum level of the floor and the deflection measured at the top central point of the panel 1.1 m above the datum level of the floor. The load was applied via a hydraulic ram and the deflection measured using a linear voltage displacement transducer (see Plate 1).

5 RESULTS

The test was carried out in accordance with the guidance given in BS 6180 Barriers in and about buildings – Code of Practice. The standard states that the maximum allowable deflection for a free standing glass protective barrier panel is 25 mm.

Table 2 of BS 6180 Barriers in and about buildings – Code of Practice categorises parapets, barriers and balustrades for areas of use depending on the loads they have achieved under testing.

The loads achieved by the Q-railing Europe GmbH and Co. KG glazing system tested under horizontal imposed line load to the maximum deflection of 25 mm are given in Table 1.

All figures quoted in Table 1 contain no safety factors and are direct loads as achieved by the system under test conditions.

Table 2 summarises the suitability of the tested systems in accordance with Table 2 of BS 6180:2011.

NOTE: The results given in this report apply only to the samples that have been tested.

END OF REPORT



Table 1: Summary of Performance of Q-railing Europe GmbH and Co KG Balustrade System Tested under Horizontal Imposed Line Load

Base Rail	Glass	Imposed Line Load at 25 mm Deflection (kN/m)	Working Line Load for System (kN/m)	Deflection at Working Line Load for System (mm)	
,	Laminated VSG Glass 21.52 mm	0.80	0.74	22.77	
	Monolithic ESG 19 mm	1.05	0.74	12.84	
	Monolithic ESG 15 mm	0.90	0.74	20.31	

Table 2:	Summary of Suitability of Q-railing Europe Systems in Accordance with Table 2 of
	BS 6180:2011

Type of		Horizontal	Easy Glass Pro Top Mount Adjustable			
Occupancy for Part of the Building	Examples of Specific Use	Uniformly Distributed Line Load (kN/m)	21.52 mm	19 mm	15 mm	
Domestic and	(i) all areas within or serving exclusively one single family dwelling including stairs, landings, etc but excluding external balconies and edges of roofs	0.36	✓	✓	~	
residential activities	(ii) other residential, i.e. houses of multiple occupancy and balconies, including Juliette balconies and edges of roofs in single family dwellings	0.74	~	~	~	
	(iii) light access stairs and gangways not more than 600 mm wide	0.22	~	\checkmark	\checkmark	
Offices and work areas not included	 (iv) light pedestrian traffic routes in industrial and storage buildings except designated escape routes 	0.36	~	\checkmark	\checkmark	
elsewhere, including storage areas	 (v) areas not susceptible to overcrowding in office and institutional buildings, also industrial and storage buildings except as given above 	0.74	~	~	~	
Areas where people might congregate	(vi) areas having fixed seating within 530 mm of the barrier, balustrade or parapet	1.50	х	Х	х	
Areas with tables or fixed seating	(vii) restaurants and bars	1.50	х	Х	х	

Test Report: 143646/Ref. 7

Type of Occupancy for Part of the Building	Examples of Specific Use	Horizontal Uniformly Distributed Line Load (kN/m)	Easy Glass Pro Top Mount Adjustable		
			21.52 mm	19 mm	15 mm
Areas without obstacles for moving people and not susceptible to overcrowding	(viii) stairs, landings corridors ramps	0.74	~	~	✓
	(ix) external balconies including Juliette balconies and edges of roofs; footways and pavements within building cartilage adjacent to basement/sunken areas	0.74	1	¥	~
Areas susceptible to overcrowding	(x) footways or pavements less than 3 m wide adjacent to sunken areas	1.50	x	х	Х
	(xi) theatres, cinemas, discotheques, bars, auditoria, shopping malls, assembly areas, studios; footways or pavements greater than 3 m wide adjacent to sunken areas	3.00	х	х	х
	(xii) grandstands and stadia	(Note 1)	-	-	-
Retail areas	(xiii) all retail areas including public areas of banks/building societies or betting shops	1.50	x	х	Х
Vehicular	(xiv) pedestrian areas in car parks, including stairs, landings, ramps, edges of internal floors, footways, edges of roofs	1.50 (Note 2)	х	Х	х
	(xv) horizontal loads imposed by vehicles	(Note 2)	-	-	-

Note 1 – See requirements of the appropriate certifying authority Note 2 – Clause 8.1.1 of BS 6180:2011 states that "glass should not be used for vehicle protection barriers"

Test Report: 143646/Ref. 7



Plate 1: Generic Test Arrangement

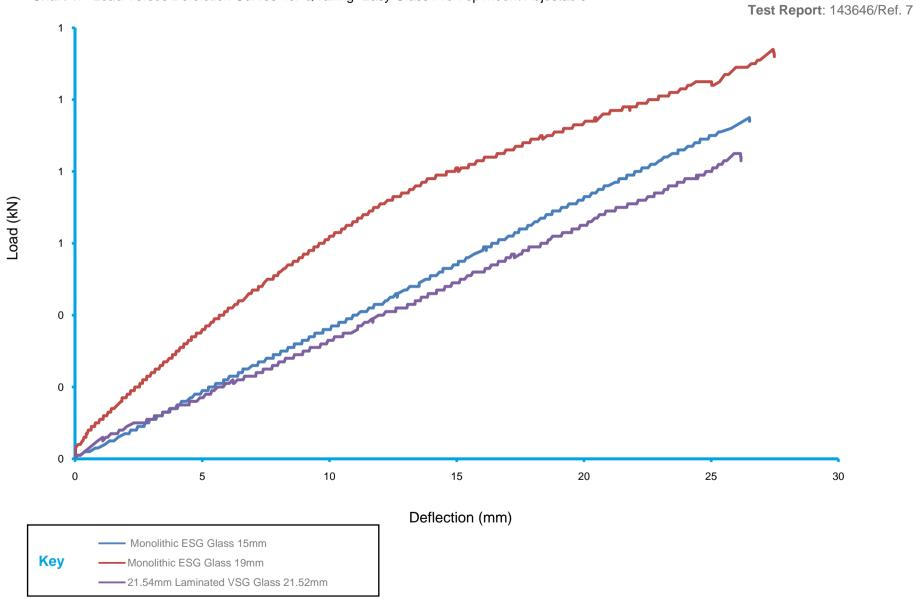
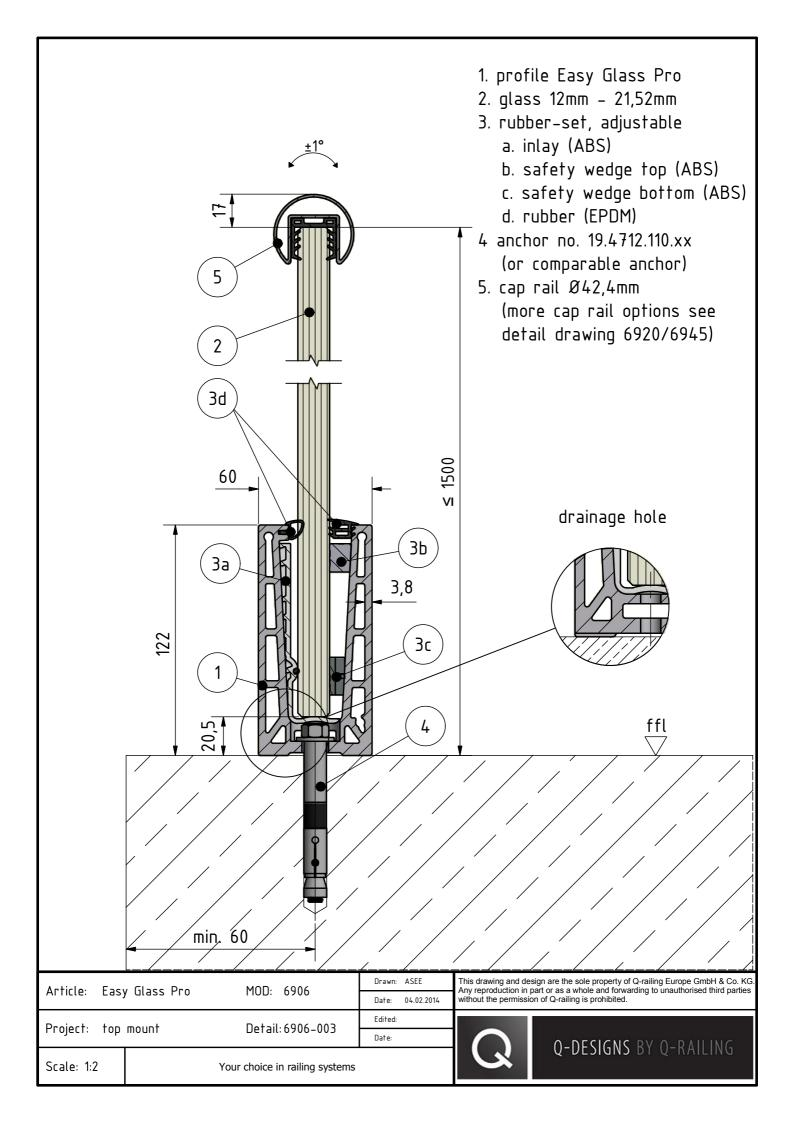

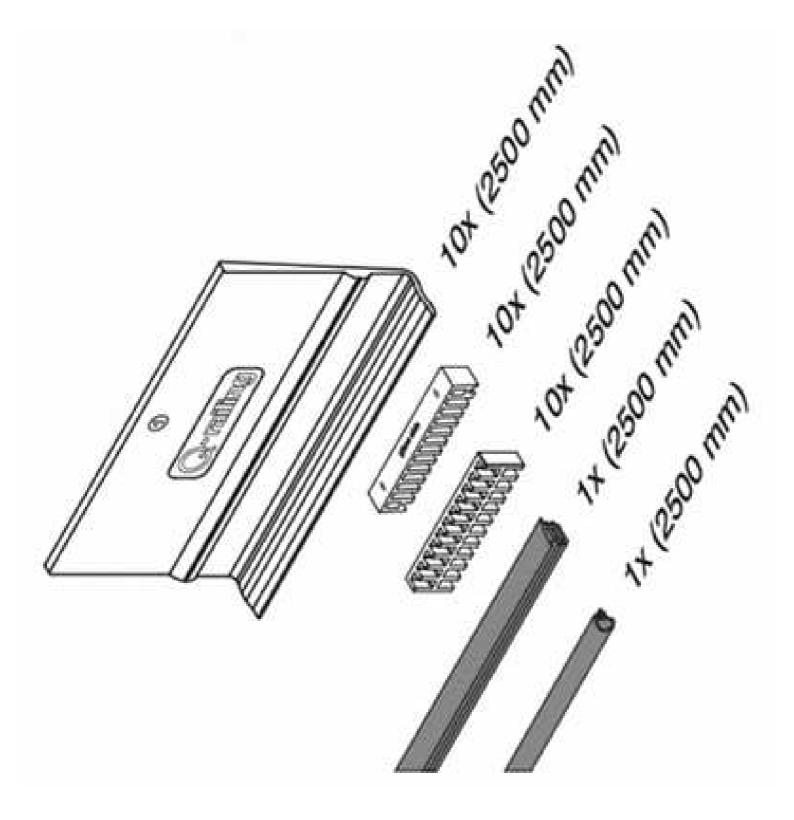


Chart 1: Load Versus Defelction Curves for Q-railing Easy Glass Pro Top Mount Adjustable







GOOD LUCK WITH YOUR INSTALLATION!

VIEL ERFOLG MIT IHRER MONTAGE!

SUCCES MET DE INSTALLATIE!

Q-railing